

This high resolution TFL-Mount lens for sensors up to 32mm diagonal is compact and robust and therefore ideal for demanding imaging applications even in harsh environment. The optical design prevents shading with CRA sensitive sensors and the special broadband AR coating enables the use either in the visible 400 to 700 nm or in the NIR 700 to 1000 nm range.

#### Key features

- 32mm image circle
- For pixel size down to 2.4 µm
- Suitable for all Sony's Pregius™ generations
- Optimized for short working distances

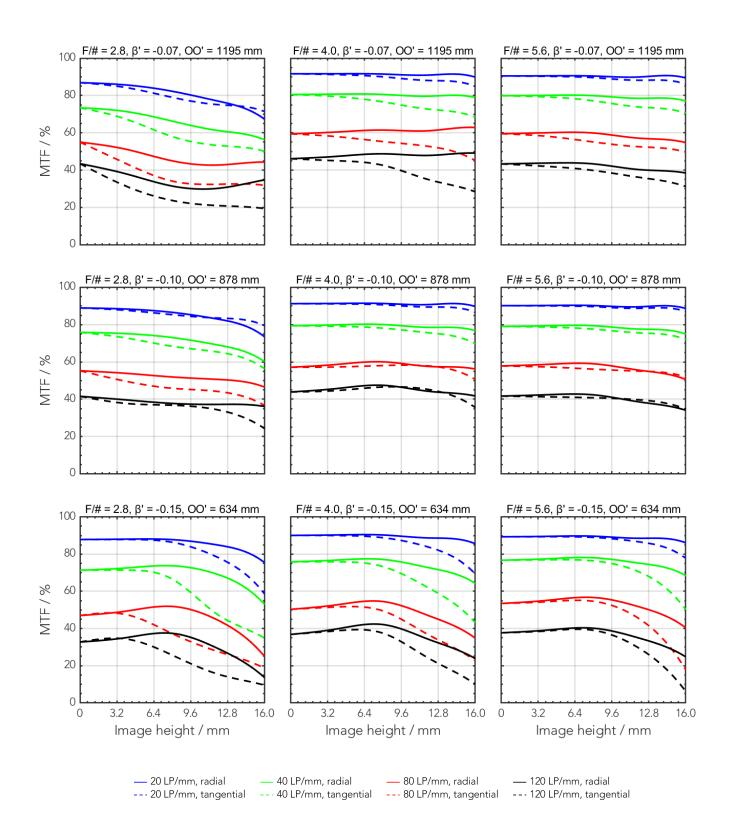
#### **Applications**

- Machine Vision
- AOI (Automated Optical Inspection)
- 3D and 2D measurement
- Robotic Vision

Technical specifications	
Type [standard]	TFL
ID [standard]	1101706
Interface	TFL-Mount
Focal length [mm]	75
F/# range	F/2.8 F/16
Numerical aperture [object   image]	-   0.18
Max. sensor size [mm]	32
Max. angle of view [°]	24
Rec. magnification range	-0.200.05
Rec. working distance range [mm]	397 1515
Min. working distance without extension tubes [mm]	288
Filter thread [mm]	M46 x 0.75
Storage temperature [°C]	-25 +70
Net. weight [g]	443
Additional info	-
f'eff [mm]	74.36
SF [mm]	-26.25
S'F' [mm]	28.77
HH' [mm]	-22.86
ß'P	1.21
SEP [mm]	35.07
S'AP [mm]	-61.41
Σd [mm]	70.85

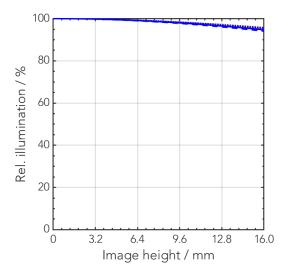


MTF charts						
Spectrum name	VIS					
Wavelengths [nm]	425	475	525	575	625	675
Rel. weights [%]	8	16	23	22	19	13

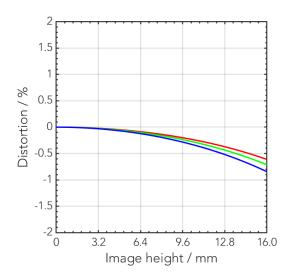




#### Rel. illumination vs. image height

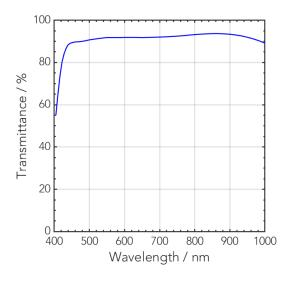


### Distortion vs. image height



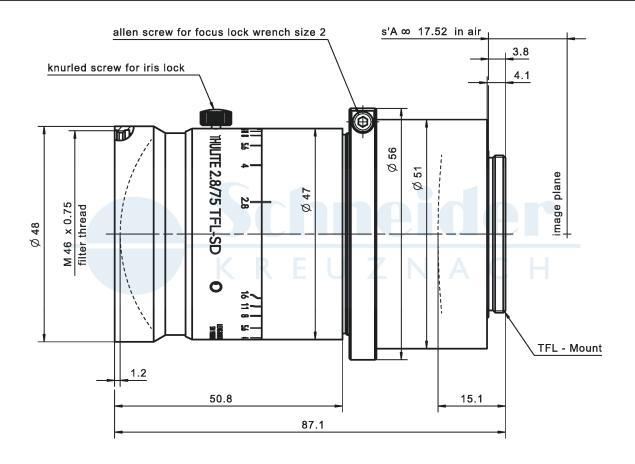
 $\beta' = -0.07$   $\beta' = -0.10$  $\beta' = -0.15$ 

### Transmittance vs. wavelength





### Technical drawings





Accessories	Mount	Eff. length	ID
Extension tube	TFL-Mount / TFL-Mount	5 mm	1105130
	TFL-Mount / TFL-Mount	7 mm	1105131
	TFL-Mount / TFL-Mount	8 mm	1105132
	TFL-Mount / TFL-Mount	10 mm	1105133



Annotation		
Focal length	Nominal focal length	
 F/# range	Image space F-number range for infinity focus position	
Numerical aperture	Maximum real numerical aperture (depending on recommended magnification range either for infinity or respective fixed magnification)	
Max. sensor size	Image circle diameter	
Max. angle of view	Angle of view associated with maximum sensor size (depending on recommended magnification range either for infinity or respective fixed magnification)	
Rec. magnification range	Magnification range as recommended by Schneider-Kreuznach	
Rec. working distance range	Working distance, i.e. distance between object and first mechanical element, associated with recommended magnification range	
Max. mechanical focus travel	Maximum possible movement of the lens from infinity position (depending on recommended magnification range either for infinity or respective fixed magnification)	
Net weight	weight of unpacked lens without lens cap	
f'eff	Effective focal length	
SF	Distance between vertex of first lens surface and object space focal point	
S'F'	Distance between vertex of last lens surface and image space focal point (back focal distance at infinity)	
HH'	Distance between principal planes	
 β'P	Pupil magnification (= exit pupil diameter / entrance pupil diameter)	
SEP	Distance between vertex of first lens surface and entrance pupil	
S'AP	Distance between vertex of last lens surface and exit pupil	
Σ d	Distance between vertices of first and last lens surface	
s'A	Flange focal distance (in air) for infinite object distance (depending on recommended magnification range either for infinity or respective fixed magnification)	
ß'	Magnification (= image size / object size), negative value because image is inverted	
00'	Distance between object and image	

Unless otherwise stated all dimensions in this data sheet are in mm.



#### Headquarters Europe

#### Jos. Schneider Optische Werke GmbH

Ringstraße 132

55543 Bad Kreuznach

+49 671 601 205

☑ cs@schneiderkreuznach.com

www.schneiderkreuznach.com

#### Offices Worldwide

#### **America**

@ +1 800 228 1254 (West Coast)

☑ info@schneideroptics.com

#### Asia

☑ info@schneider-asiapacific.com